

Group Registration for Short Online Literary Works (GRTX)

Webinar | July 15, 2020 • 2 pm ET

Nicholas Mergler

Subject Matter Expert Office of Registration Policy and Practice

Steve Andreadis

Public Affairs Specialist Office of Public Information and Education





Today we will cover

GRTX Basics

Eligibility Requirements

Deposit Requirements

Fillable Form for Required Title List

The GRTX Application





GRTX Basics





A Group Registration of Short Online Literary Works will allow an applicant to register at least two and up to fifty separate works with one application and one filing fee.

Each work in the group will be registered as a separate work.

The Copyright Office will prepare one certificate of registration for the entire group and assign one registration number to that certificate.

Read more about the **rulemaking** that established the new group registration option:

copyright.gov/rulemaking/shortonline-literaryworks/

Group registration options impose significant administrative costs and burdens on the Office.



The Office strictly applies the requirements for group registration options to ensure efficiency and cost effectiveness.





Save money.

GRTX Application fee: \$65 to register up to fifty separate works

Standard Application fee: \$65 to register one work \$65 x 50 works = \$3,250



Save time.

File one application for up to fifty separate works.

3

A group registration covers the copyrightable text in **each literary work** that is submitted for registration. A copyright owner may seek a separate award for each work infringed.



The Office expects to launch the GRTX application in August 2020.

The Office does not expect the coronavirus emergency to interfere with this release date.

Visit the new GRTX website for resources: <u>copyright.gov/grtx</u>



Group Registration for Short Online Literary Works (GRTX)



Rulemaking	esources and Background
Ruemaking	-
	Hunemaking

The Copyright Office will implement a new group registration option for short online literary works such as blog entries, social media posts, and short online articles. This option is called Group Registration for Short Online Literary Works (GRTX).

Applicants will be required to use a new registration application form specifically designed for this option. The new form is expected to be released in August.

Resources and guides for the GRTX procedure will be added to this page as they go online.





To qualify as an *online* literary work, the work must be **first published as part of a website or online platform**, such as an online newspaper, social media website, or social networking platform.



Eligibility Requirements



- 1. The group must contain at least two and up to fifty separate works.
- 2. Each work must contain between 50 and 17,500 words.
- 3. The claim is limited to the text that appears in each work.
- 4. All the works in the group must be first published online.
- 5. All the works must be published within three consecutive months.



- 6. The text in all the works must be written by the same individual author or co-written by the same joint authors.
- 7. The author or joint authors must be named as the claimant(s) for each work, even if an author is not the current copyright owner of one or more works in the group.
- 8. The works in the group cannot be works made for hire.
- 9. Each individual work must have a title and each title must be on the application.
- 10. The applicant must include a title for the group as a whole.



Arint Subscripe Share/Saye

TEACHing from a Distance and Copyright Considerations March 17, 2020 by Holland Gorney



Copyright law has tools specifically intended for distance learning, along with other tools such as fair use.

The following is a guest post by David Welkowitz, attorney-advisor in the Office of the General Counsel.

As the spread of COVID-19 causes schools—particularly colleges and universities—to switch to distance education, it is a good time to review an important part of the educational landscape: copyright. Don't let the word copyright alarm you; copyright law sctually has tools specifically intended for distance learning, along with other tools such as fair use. As a former teacher of copyright law for many years, I feel obliged to at least mention the basics of how copyright affects distance learning. I'm focusing on colleges and universities, but this discussion is applicable to any level of educational institution.

As most teachers probably know, copyright law covers many of the things teachers use to educate students, from textbooks to music to artwork, plays, and movies. That doesn't mean you always need permission to use there works there are limits. For use is a big one. But fair use, while flexible, is not always easy to determine in advance. So how can you teach your students without running afoul of copyright?

Within the classroom, there is a pretty broad exception for using copyrighted materials (not quite everything goes, but broad). It applies to "face-to-face teaching activities"—those that happen in the actual classroom. Can we use this same exception for online classres? In a word, no. But, there is another exception, called the TEACH Act (sections 110(2) and 112(7)], designed specifically to deal with online distance learning. Because the digital environment poses unique challenges for copyright, particularly the ease with which digital material can be copied and distributed, the law imposes a number of requirements or distance learning that do not apply to face-to-face teaching. I'll discuss a few here:

First, and very important, to qualify for this special exception under the TEACH Act, the work you are performing or displaying (for example, a video c/p, a song, or a photograph) must be one that was "tewhility made and acquired." So make sure you have a legitimate copy—don't just copy works off the internet, because attrough some things may be in the public domain or available under certain kinds of locenses, others require permission before you use them.

Second, there is a limitation on how much of the material you can use. The online exception is more limited than the one for face-to-face teaching. You can perform as much as you want of a "nondramatic literary or musical work" (pooms and songs are OK, but not plays or openal), for reasonable and limited portions of any other work" with the amount being what would be "typically displayed in the course of a live classroom session." So, although you might show a whole movie over several days in a classroom, the law assumes only a fairly short portion of a movie (or play). The same would be true of a sound recording—use only what you need to feach the particular class.

One or more works in the group may contain text and other forms of authorship, such as artwork or photographs, but **only the text can be registered** using the GRTX option.



A work may satisfy the online requirement if it was

- first distributed to the public as part of a website or online platform,
- first distributed on a website or platform protected by a paywall or password, or
- published simultaneously online and in physical form.

The same GRTX application may be used to register works first published on different websites or online platforms.

A work would not be eligible if published only in physical form or if published in physical form prior to being published online.

A website or online platform itself cannot be registered using the GRTX option.

The following types of works cannot be registered with a GRTX application:

- emails
- podcasts
- audiobooks
- computer programs
- compilations
- collective works



Example 1 – Acceptable

Up to fifty works published online from October 2019 through December 2019

Earliest work in the group published on October 1 or December 31 or on any day between those dates

These works may be registered together using one GRTX application.

Example 2 – Not Acceptable

A group of works published online from March 2020 through June 2020

These works must be registered in two separate groups, each on a separate GRTX application:

- 1. works first published from March through May 2020
- 2. works first published in June 2020

Example 1

Donovan wrote 25 poems.

Donovan and Kayla co-wrote 15 essays.

Donovan may register his 25 poems using one GRTX application.

Donovan or Kayla must submit a separate application to register their 15 essays. The application must identify Donovan and Kayla as co-authors and co-claimants.

Example 2

Corinne wrote 10 blog posts and published them on the family's blog.

Brendan wrote 10 blog posts and published them on the family's blog.

Corinne and Brendan must file separate GRTX applications to register their respective blog posts.

They cannot register their blog posts together on the same application.



Blog readers may have the ability to post comments in response to blog entries on a particular blogging platform.

An author registering her blog posts should not consider any reader comments to be part of the text being registered. Likewise, she should not consider those who posted comments to be co-authors of her blog posts.

If the reader comments appear in the copy of a blog post submitted for registration, the applicant should disclaim those third party comments using the "Material Excluded" section of the application. This section is located on the "Limitation of Claim" screen in the online application.



Deposit Requirements





- 1. The applicant must upload one complete copy of each work in the group. Each work must be in a separate file, and all works must be in the same acceptable file format.
- 2. The applicant must submit a sequentially numbered list specifying the title, file name, publication date, and word count for each work in the group.
- 3. The file name for each work must match the corresponding title for each work as entered both on the application and on the title list.
- 4. All files, including the title list, must be uploaded in a single zip folder.



The Copyright Office will not accept

- files with file names that do not match the titles on the application
- files containing multiple works
- files uploaded one-by-one instead of in a single zip folder
- a zip folder containing more than fifty files plus a title list
- a zip folder containing one or more unacceptable file formats
- physical copies, including printouts and electronic storage devices like discs or thumb drives



Applicants can find a list of all acceptable file formats on the Copyright Office website at

copyright.gov/eco/help-file-types.html

copyright.gov → "Register a Copyright" → "Literary Works" → "eCO Acceptable File Types"

If a file format is not on this list, do not upload any files using that format.

Copyrig	htgov	Registration Parts()	(FRGs)	Tutorials	Contact Lie	Online Registration Lagi
-	and the contraction of the last					
eCO Aci	ceptable File Type:	5				
Please neview to upliced or n	of Acceptable File Ty this list before uploading a copy will is not induded in this list, yo	of your work as an electronic f is should convert the file to an	acceptabl	e file type	8763995189	
opened by the	Copyright Office. Your effective an be opened and exemined by	date of registration will not be	10			
FILE TYPE	EXTENSION					
Deta	db (Database File) mdb (Microsoft Access Databi als (Microsoft Excel Spreadith mid, mid), mi (Misical Digi	eet)				
Image	bmp (Bitmap Image) drag (AutoCAD Drawing) draf (AutoCAD Drawing) grit. gift (Graphica Interchang jap, jawg, ift (Jaini Photogo pd) (Portable Network Graphi pd) (Portable Network Graphi pd) (Nicrosoft Publisher) tige (Targe Graphic) ift, ift (Targe Graphic) ift, ift (Targe Graphic)	aphic Experts Group; var)				
Audio	aH. aH (Audio Interchange F au Audio File) mp3 (MP3 Audio File or Lays m; can (Rest Audio File) mi (Resource Interchangeb) way (Windows Wave Sound F wma (Windows Martia Audio mp4, m4e, m4e, (MPE34 H	er 3 Audio Compression) • File Formet) •Re) File)				
Video	avi (audio video interleave) mo(quiddime) mog, mpeg (Moving Picture m, nr (Real Media File) set (Adobe Fileh formerty Gh seth (Modoe media video) 3gp. (3gp) (Third Generatio mp4 m4 (Reple Video Container file (Fileh Video Format)	odwave Flaih) in Partnership Project, Multime	idia Conta	iner Format)		
Text	doc (Microsoft Word Documer docu (Microsoft Word Open X htm, html (HyperTexh Markup pdf (Porteite Document Form rtf (Rich Text Document) bd. (Text Frie)	Mi, Document) : Language)				



Each file must contain the text of the work as first published online.

The applicant may submit a file containing screenshots of the work as published online.

The Statue of Liberty: A Copyright Inspiration July 2, 2020 by Nicole Lamberson



Rartholol denosited this

Copyright Office.

As the Fourth of July approaches, we celebrate the Declaration of independence and the ideals it enshrines. It has inspired millions around the world as well as one of the most enduring symbols of freedom and democracy: the Statue of Liberty. The statue, officially named Liberty Enlightening the World, is one of the most recognized sculptures ever registered for copyright.

The history of the Statue of Liberty is an interesting one. Often described as a gift from France, it is more accurate to say the statue is a gift from the people of France. French historian and political thinker, Édouard de Laboulaye, first conceived of the idea after the American Civil War to celebrate the aboiltion of slavery at in the United States and the country's upcoming centennial. The Idea Inspired French sculptor Frédéric Auguste Bartholdi, and he soon began formulating a design.

To be a symbol of friendship, Bartholdi envisioned the statue as a joint effort; if the Americans built the pedestal, he would build the statue. Shortly after the United States' centennial, on August 31, 1876, Bartholdi registered the Statue of American Independence with the Copyright Office. He also submitted two images as deposit copies: a photo of a model of the statue and a rendering of how it would appear against the New York skyline on the pedestal. American architect Richard M. photo of his model of the Hart took up the design and construction of the pedestal, which he would register with the Statue of Liberty with the Copyright Office as well.

Bartholdi's deposits highlight the evolution of the statue. In the original design, showcased in the rendering, the Statue of Liberty is holding in her left hand a broken chain and shackle, meant to represent freedom newly achieved. The fully realized statue would place the chain and shackle, symbolically broken by Liberty, at her feet, in her hand, now, is a tablet inscribed July IV, MDCCLXXVI (July 4, 1776, in roman numerals), the date of the United States' independence.



BartholdI deposited this artistic rendering of the statue against the New York skyline with the Copyright Office.

Eventually, the project earned enough funding. In

1886, crews erected the pedestal and statue, and, on October 26, President Grover Cleveland officially dedicated the statue in front of a crowd of thousands.

Since, it has engaged the creativity of millions, inspiring countless works, from literature to music to theater, art, and more. In 1903, Lazarus's sonnet, so entwined with the broadening ideals of the statue, was affixed to the pedestal. Its most famous passage welcomes and encourages immigrants from around the world, who then contribute their own stories and creations.

Give me your tired, your poor Your huddled masses yearning to breathe free The wretched refuse of your teeming shore Send these, the homeless, tempest-tost to me I lift my lamp beside the golden door!

Yet, the Statue of Liberty is not just a creative work; it is a promise of freedom and inclusion. Copyright reflects that promise by protecting a broad range of creative expressions and giving creators from all backgrounds an incentive to tell their stories and an opportunity to inspire others with their experience.

Later this year, the Copyright Office will unveil a new public exhibit in the Madison Building of the Library of Congress. Find Yourself in Copyright will highlight the history of copyright in the United States and its importance in protecting works for all creators. The centerplece of the exhibition? imagery from the original copyright deposits submitted to the Office for the Statue of Liberty, a reminder of the power of copyright-protected works and the inspiration they can provide to all of us.



This photo, by Carol M. Highsmith, is part of the Library's Highsmith Archive Collection, providing copyright-free access to more than 2,500 images



Or, as we see here, the applicant may create and submit a document containing the exact text that was published online.

Submit each work in the group in only one format. Do not submit a work as both a screen capture and a separate document containing the text.

And, remember that each work must be submitted in a separate file. Do not submit any files containing more than one work. The Statue of Liberty: A Copyright Inspiration July 2, 2020 by Nicole Lamberson

Bartholdi deposited this photo of his model of the Statue of Liberty with the Copyright Office

As the Fourth of July approaches, we celebrate the Declaration of Independence and the ideals it enshrines. It has inspired millions around the world as well as one of the most enduring symbols of freedom and democracy: the Statue of Liberty. The statue, officially named Liberty Enlightening the World, is one of the most recognized sculptures ever registered for copyright.

The history of the Statue of Liberty is an interesting one. Often described as a gift from France, it is more accurate to say the statue is a gift from the people of France. French historian and political thinker, followard de Laboulaye, first conceived of the idea after the American Civil War to celebrate the abolition of slavery in the United States and the country's upcoming centennial. The idea inspired French sculptor Frédéric Auguste Bartholdi, and he soon began formulating a design.

To be a symbol of friendship, Bartholdi envisioned the statue as a joint effort; if the Americans built the pedestal, he would build the statue. Shortly after the United States' centennial, on August 31, 1876, Bartholdi registered the Statue of American Independence with the Copyright Office. He also submitted two images as deposit copies: a photo of a model of the statue and a rendering of how it would appear against the New York skyline on the pedestal. American antihect Richard M. Hart took up the design and construction of the pedestal, which he would register with the Copyright Office as well.

Bartholdi's deposits highlight the evolution of the statue. In the original design, showcased in the rendering, the Statue of Liberty is holding in her left hand a broken chain and shackle, meant to represent freedom newly achieved. The fully realized statue would place the chain and shackle, symbolically broken by Liberty, at her feet. In her hand, now, is a tablet inscribed July IV, MDCCLXXVI (July 4, 1776, in roman numerals), the date of the United States' independence.

Bartholdi deposited this artistic rendering of the statue against the New York skyline with the Copyright Office.

It would take ten years to raise enough money on both sides of the Atlantic to fund the construction of the statue and the pedecatal on which it would ait. During this time, creative works inspired by the intent of the statue flourished, often in an attempt to raise funds. Newspapers, magazines, and advertisements popularised its image. Memorabilis flourished, framous authors, including Walt Whitman and Mark Twain, contributed literary works as part of a fundising campaign. Emma Lazarus worte her iconic sonnet, "The New Olossus" for an auction benefiting the construction. Ultimately, Joseph Pulitzer would use his newspaper, The New York World, to solicit donations from everyday Americans—more than 160,000 answered the call.

Eventually, the project earned enough funding. In 1886, crews erected the pedestal and statue, and, on October 26, President Grover Cleveland officially dedicated the statue in front of a crowd of thousands.

Since, it has engaged the creativity of millions, inspiring countless works, from literature to music to theater, art, and more. In 1903, Izaznus's sonnet, so entwined with the broadening ideals of the statue, was affixed to the pedestal. Its most famous passage welcomes and encourages immigrants from around the world, who then contribute their own stories and creations:

This photo, by Carol M. Highsmith, is part of the Library's Highsmith Archive Collection, providing copyright-free access to more than 2,500 images.

Give me your tired, your poor

Your huddled masses yearning to breathe free The wretched refuse of your teeming shore Send these, the homeless, tempest-tost to me I lift my lamp beside the golden door!

Yet, the Statue of Liberty is not just a creative work; it is a promise of freedom and inclusion. Copyright reflects that promise by protecting a broad range of creative spressions and giving creators from all backgrounds an incentive to tell their stories and an opportunity to inspire others with their experience.

Later this year, the Copyright Office will unveil a new public exhibit in the Madison Building of the Library of Congress. Find Yourself in Copyright will highlight the history of copyright in the United States and its importance in protecting works for all creators. The centerpiece of the exhibition? Imagery from the original copyright deposits submitted to the Office for the Statue of Liberty, a reminder of the power of copyright-protected works and the inspiration they can provide to all of us.



The applicant must upload **one zip folder** containing all of the works in the group as well as the title list.

The zip folder must not exceed **500 MB**.

The applicant may compress the files if necessary to comply with the 500 MB limit.

The application will include a link to a video showing applicants how to save files in a zip folder and how to upload a zip folder to the electronic registration system.



The file name for each work must match the corresponding title for each work as entered both on the application and on the title list.

Title of Work		Corresponding File Name
The Birthday Party	\rightarrow	the_birthday_party.pdf
From the Mountain to the Sea	\rightarrow	fromthemountaintothesea.pdf
Recipe for Carne Asada	\rightarrow	Recipe for Carne Asada.pdf



The applicant must prepare and upload a sequentially numbered list containing the title, file name, publication date, and word count for each work in the group.

The title and file name for a particular work must be the same, and the titles on the title list must exactly match the titles on the application.

Applicants are strongly encouraged to prepare the title list before beginning the application.

The title list must be saved in an acceptable file format, such as as .xls, .xlsx, or .pdf, and the file must be included in the zip folder the applicant uploads to eCO.

The file name for the title list must include the title for the group as a whole and the case number assigned to the application.



Fillable Form for Required Title List

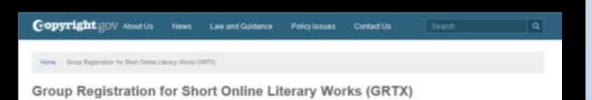




The Copyright Office developed a fillable form that applicants may use to create and upload the title list.

The form will be available soon on the GRTX webpage at <u>copyright.gov/grtx</u>.

A video tutorial and help text will provide guidance for using the fillable form.





sources and Ba	
Eulemaking	
Nebinar Announce	ment

The Copyright Office will implement a new group registration option for short online literary works such as blog entries, social media posts, and short online articles. This option is called Group Registration for Short Online Literary Works (GRTX).

Applicants will be required to use a new registration application form specifically designed for this option. The new form is expected to be released in August.

Resources and guides for the GRTX procedure will be added to this page as they go online.





Applicants are strongly encouraged to use the Office's fillable form, though it's not required.

The form is designed to help ensure that applicants include all of the required information and that the file names for the works match the corresponding titles.

The form includes validations that are intended to prevent common mistakes.

The form will also help applicants add the individual titles to the application without having to retype each title directly into the application.



At the top of the form, enter the case number assigned to the application in eCO. You'll find the case number at the top of each screen in the online application.

Column Instructions You must enter the title of each work and the Bleanne for each file in the work smutch tetted of the work smutch betted to the work smutch betted of the work smutch betted betted work of the application into the field marked "Titles of the Work" on the "Intel" scenes the tet ob the field marked "Titles of the Work" on the "Intel" scenes the tet ob the field marked "Titles of the Work" on the "Intel" scenes the tet ob the field marked "Titles of the Work" on the "Intel" scenes the tet ob the field marked "Titles of the Work" on the "Intel" scenes the tet ob the field marked "Titles of the Work" on the "Intel" scenes the tet ob the field marked "Titles of the Work" on the "Intel" scenes the tet ob the field marked "Titles of the Work" on the "Intel" scenes the tet ob the field marked "Titles of the Work" on the "Intel" scenes the tet observation for the more the tet of the work smutch the tet of the work smutch the tet of the work smutch the tet of the w	You must enter your case need help finding your cas My Case Number."	P Registration of Conline Literary le Form enumber in the space below labelle se number, click the tab at the bott he Complete List of Works for:	ed "Insert Case Number Here." If you om of the form labelled "Where to Find	[Required]			
1CCCCC2Image: Constraint of the second o	\longrightarrow	spaces below. Each filename shou contained in the file. For example	ld exactly match the title of the work b, if you are registering a work titled "The e work in a PDF file, the filename for that arty.pdf."	website or online platform within three calendar months. For each publication date, please enter the month, day, and year in this format: 03/01/2020. DO NOT enter an abbreviation for the month, such as Jan, Feb, Mar, Apr, etc. If you enter the full name for the month, be sure to include a comma between the	each work. Each work must contain between 50 and 17,500 words.	the application itself. To do so, copy the contents of this column (including the commas) and paste that information into the field marked "Titles of the Works" on the "Titles" screen (For more info, click the tab	column will identify the spaces that need to be fixed. Important Note : This form will not generate an error message if one or more titles do not match their respective filenames. You are
$ \begin{array}{c c c c c c c c c c c c c c c c c c c $	Work Number	REQUIRED: Title of Work	REQUIRED: File Name of Work	REQUIRED: Month/Day/Year of Publication	REQUIRED: Number of Words	List of All Work Titles	Error Messages
$ \begin{array}{c c c c c c c c c c c c c c c c c c c $	-						
7000009000000101000000012000000013000000014000000015160000001718000000	2						
711							
711	5						
2101011	Ğ						
21011	7						
21011	8						
11Image: section of the se	7						
13 Image: Marcine State Image: MarcineState Image: Marcine State							
15 Image: Second s	¥						
16 Image: Constraint of the second seco							
17							
18							
	/						
20	20						



There are four columns you must complete for each work: Title of Work, File Name of Work, Publication Date, and Word Count

You must enter your case	p Registration Online Literar Form number in the space below lab e number, click the tab at the b	of y Works for the form labelled "Where to Find				
· ·	e Complete List of Works f	or: Insert Case Number Here	[Required]			I
\longrightarrow	spaces below. Each filename sl contained in the file. For exam	h work and the filename for each file in the hould exactly match the title of the work uple, if you are registering a work titled "The the work in a PDF file, the filename for that _Party.pdf."	website or online platform within three calendar	Enter the number of words in each work. Each work must contain between 50 and 17,500 words.	contents of this column (including the commas) and paste that information into the field marked "Titles of the Works" on the	If there are errors in the information entered in the form, this column will identify the spaces that need to be fixed. Important Note: This form will not generate an error message if one or more titles do not match their respective filenames. You are responsible for ensuring that the titles and filenames match.
	REQUIRED: Title of Work	REQUIRED: File Name of Work	REQUIRED: Month/Day/Year of Publication	REQUIRED: Number of Words	List of All Work Titles	Error Messages
1 2						
3						
4						
6						
7 8						
9						
10						
11 12		-				
13						
14 15						
15						
17						
18 19						
20						



For each work, enter the title of the work in the second column. That title will automatically be copied into the sixth column followed by a comma.

Fillabl You must enter your case need help finding your case My Case Number."		abelle e bott	ed "Insert Case Number Here." If you com of the form labelled "Where to Find	[Required]				
Column Instructions	spaces below. Each filename contained in the file. For ex-	e shou ample ng the	Id exactly match the title of the work a, if you are registering a work titled "The e work in a PDF file, the filename for that arty.pdf."	All the works must be first published as part of a website or online platform within three calendar months. For each publication date, please enter the month, day, and year in this format: 03/01/2020. DO NOT enter an abbreviation for the month, sucn as Jan, Feb, Mar, Apr, etc. If you enter the full name for the month, be sure to include a comma between the day and year, as in "March 1, 2020."	each work. Each work must contain between 50 and 17,500 words.	You must provide the title of each worl the application itself. To do so, copy th contents of this column (including the commas) and paste that information in field marked "Titles of the Works" on th "Titles" screen (For more info, click the below labelled "Where to Insert Titles"	e to the e e tab	If there are errors in the information entered in the form, this column will identify the spaces that need to be fixed. Important Note : This form will not generate an error message if one or more titles do not match their respective filenames. You are responsible for ensuring that the titles and filenames match.
Work Number	REQUIRED : Title of Work		REQUIRED: File Name of Work	REQUIRED: Month/Day/Year of Publication	REQUIRED: Number of Words	List of All Work Titles		Error Messages
	The Birthday Party		the_birthday_party.pdf	10/04/2019		The Birthday Party,		Diror Messages
	From the Mountain to the Sea		fromthemountaintothesea.pdf	10/17/2010	1226	From the Mountain to the Sea,		
3	Recipe for Carne Asada		Recipe for Carne Asada.pdf	11/30/2019		Recipe for Carne Asada,		
4	•							
5								
6								
7								
8								
-								
9								
9 10								
9 10 11								
9 10 11 12								
9 10 11 12 13								
9 10 11 12 13 14								
9 10 11 12 13 14 15								
9 10 11 12 13 14 15 16								
9 10 11 12 13 14 15 16 17					Image: Control of the sector of the	Image: Sector		
9 10 11 12 13 14 15 16 17 18					Image: Constraint of the sector of	Image: Sector		
9 10 11 12 13 14 15 16 17 18 19					Image: Constraint of the sector of	Image: Sector		
9 10 11 12 13 14 15 16 17 18								



Enter the file name for the work in the third column. Each title on the title list must match the corresponding title on the application, the file name on the file, and the file name on the title list.

Group Registration of short Online Literary Works Image: Construction of the space below labeled 'Insert Case Number Here.' If you must enter your case number, click the tab at the bottom of the form labeled 'Where to Find My case Number. This is the Complete List of Works for: 11111111 [Required]								
Column Instructions	You must enter the title of each we spaces below. Each filename shoul contained in the file. For example,	ork and the filename for each file in the ld exactly match the title of the work , if you are registering a work titled "The work in a PDF file. the filename for that	website or online platform within three calendar months. For each publication date, please enter the	each work. Each work must contain between 50 and 17,500 words.	You must provide the title of each work in the application itself. To do so, copy the contents of this column (including the commas) and paste that information into the field marked "Titles of the Works" on the "Titles" screen (For more info, click the tab below labelled "Where to Insert Titles")	If there are errors in the information entered in the form, this column will identify the spaces that need to be fixed. Important Note: This form will not generate an error message if one or more titles do not match their respective filenames. You are responsible for ensuring that the titles and filenames match.		
Work Number	REQUIRED: Title of Work	REQUIRED: File Name of Work	REQUIRED: Month/Dav/Year of Publication	REQUIRED: Number of Words	List of All Work Titles	Error Messages		
	The Birthday Party	the_birthday_party.pdf	10/04/2019		The Birthday Party,			
2	From the Mountain to the Sea	fromthemountaintothesea.pdf	10/17/2019		From the Mountain to the Sea,			
3	Recipe for Carne Asada	Recipe for Carne Asada.pdf	11/30/2019		Recipe for Carne Asada,			
4								
5								
6								
7								
8								
9 10								
10								
11								
13								
14								
15								
16								
17								
18								
19								
20								

34



For each work, enter the month, day, and year of publication in the fourth column. Use two digits for the month, two digits for the day, and four digits for the year.

You must enter your case need help finding your cas My Case Number."	Short Online Literary Works Fillable Form You must enter your case number in the space below labelled "Insert Case Number Here." If you need help finding your case number, click the tab at the bottom of the form labelled "Where to Find My Case Number." This is the Complete List of Works for: <u>1-111111111</u> [Required]							
\longrightarrow	spaces below. Each filename shou contained in the file. For example Birthday Party" and uploading the work should be "The_Birthday_Pa		month, day, and year in this format: 03/01/2020. DO NOT enter an abbreviation for the month, such as Jan, Feb, Mar, Apr, etc. If you enter the full name for the month, be sure to include a comma between the day and year, as in "Marchy 2020."	contain between 50 and 17,500 words.	You must provide the title of each work in the application itself. To do so, copy the contents of this column (including the commas) and paste that information into the field marked "Titles of the Works" on the "Titles" screen (For more info, click the tab below labelled "Where to Insert Titles")	If there are errors in the information entered in the form, this column will identify the spaces that need to be fixed. Important Note: This form will not generate an error message if one or more titles do not match their respective filenames. You are responsible for ensuring that the titles and filenames match.		
Work Number	REQUIRED: Title of Work	REQUIRED: File Name of Work	REQUIRED: Month/Day/Year of Publication	REQUIRED: Number of Words		Error Messages		
	The Birthday Party	the_birthday_party.pdf	10/04/2019		The Birthday Party,			
	From the Mountain to the Sea	fromthemountaintothesea.pdf	10/17/2019		From the Mountain to the Sea,			
3	Recipe for Carne Asada	Recipe for Carne Asada.pdf	11/30/2019	161	Recipe for Carne Asada,			
4								
5								
0								
8								
9								
10								
11								
12								
13								
14								
15								
16								
17 18								
10								
10								
19 20								



All of the works must be published within three consecutive calendar months. If you enter a date that exceeds this limit, the form will generate an error message.

You must enter your cas need help finding your c My Case Number."	ase number, click the tab at the bo	led "Insert Case Number Here." If you ttom of the form labelled "Where to Find					
	spaces below. Each filename sho contained in the file. For example	work and the filename for each file in the ould exactly match the title of the work le, if you are registering a work titled "The ne work in a PDF file, the filename for that	1	in three calendar	s within three calendar months.	You must provide the title of each work in the application itself. To do so, copy the contents of this column (including the aste that information into the itles of the Works" on the (For more info, click the tab "Where to Insert Titles")	If there are errors in the information entered in the form, this column will identify the spaces that need to be fixed. Important Note : This form will not generate an error message if one or more titles do not match their respective filenames. You are responsible for ensuring that the titles and filenames match.
Work Number	REQUIRED: Title of Work	REQUIRED: File Name of Work	REQUIRED: Month/Day/Yea	r of Publication	REQUIRED: Number of Words	List of All Work Titles	Error Messages
1	The Birthday Party	the birthday party.pdf	,	10/04/2019		The Birthday Party,	
2	From the Mountain to the Sea	fromthemountaintothesea.pdf		10/17/2019	1226	From the Mountain to the Sea,	
3	Recipe for Carne Asada	Recipe for Carne Asada.pdf		07/30/2019	161	Recipe for Carne Asada,	
4							
5							
6							
7							
8							
9							
10							
11							
12							
13							
14							
15							
16							
17							
18							
19							
20							
35							



Use the fifth column to enter the total word count for each work. If you enter a number smaller than 50 or larger than 17,500, the form will generate an error message.

C Group Registration of short Online Literary Works Fillable Form Fillable Form You must enter your case number in the space below labelled 'Insert Case Number Here.' If you need help finding your case number, click the tab at the bottom of the form labelled 'Where to Findure'. This is the Complete List of Works for: 1-11111111 Required								
\longrightarrow	spaces below. Each filename shoul contained in the file. For example,		All the works must be first published as part of a website or online platform within three calendar months. For each publication date, please enter the month, day, and year in this format: 03/01/2020. DO NOT enter an abbreviation for the month, such as Jan, Feb, Mar, Apr, etc. If you enter the full name for the month, be sure to include a comma between the day and year, as in "March 1, 2020."	each work. Each work must contain between 50 and 17,500 words.	You must provide the title of each work in the application itself. To do so, copy the contents of this column (including the commas) and paste that information into the field marked "Titles of the Works" on the "Titles" screen (For more info, click the tab below labelled "Where to Insert Titles")	If there are errors in the information entered in the form, this column will identify the spaces that need to be fixed. Important Note : This form will not generate an error message if one or more titles do not match their respective filenames. You are responsible for ensuring that the titles and filenames match.		
Work Number		REQUIRED: File Name of Work	REQUIRED: Month/Day/Year of Publication	REQUIRED: Number of Words	List of All Work Titles	Error Messages		
1		the_birthday_party.pdf	10/04/2019		The Birthday Party,			
_		fromthemountaintothesea.pdf	10/17/2019		From the Mountain to the Sea,			
3	Recipe for Carne Asada	Recipe for Carne Asada.pdf	11/30/2019	161	Recipe for Carne Asada,			
4								
5								
6								
7								
9								
10								
11								
12								
13								
14								
15								
16								
17 18								
19 20								
				1				
36								

THE OFFICE'S FILLABLE FORM



If you forget to enter required information for a work, you will see an error message in the seventh column. When you have added the missing information, the error message will disappear.

You must enter your case	P Registration o t Online Literary e Form number in the space below labelle	f Works Effective d "Insert Case Number Here." If you om of the form labelled "Where to Find				
This is th	e Complete List of Works for:	1-111111111	[Required]			
\longrightarrow	spaces below. Each filename shou contained in the file. For example	ld exactly match the title of the work , if you are registering a work titled "The work in a PDF file, the filename for that		each work. Each work must contain between 50 and 17,500 words.	You must provide the title of each work in the application itself. To do so, copy the contents of this column (including the commas) and paste that information into the field marked "Titles of the Works" on the "Titles" screen (For more info, click the tab below labelled "Where to Insert Titles")	If there are errors in the information entered in the form, this column will identify the spaces that need to be fixed. Important Note : This form will not generate an error message if one or more titles do not match their respective filenames. You are responsible for ensuring that the titles and filenames match.
Work Number	REQUIRED : Title of Work	REQUIRED: File Name of Work	REQUIRED: Month/Day/Year of Publication	REQUIRED: Number of Words	List of All Work Titles	Error Messages
	The Birthday Party	the_birthday_party.pdf	10/04/2019		The Birthday Party,	
2	From the Mountain to the Sea	fromthemountaintothesea.pdf	10/17/2019		From the Mountain to the Sea,	
3	Recipe for Carne Asada	Recipe for Carne Asada.pdf	11/30/2019			Please Enter the Number of Words in this Work
4						
5				1		
6						
9				-		
10						
11						
12						
13						
14						
15						
16						
17 18						
10						
20						

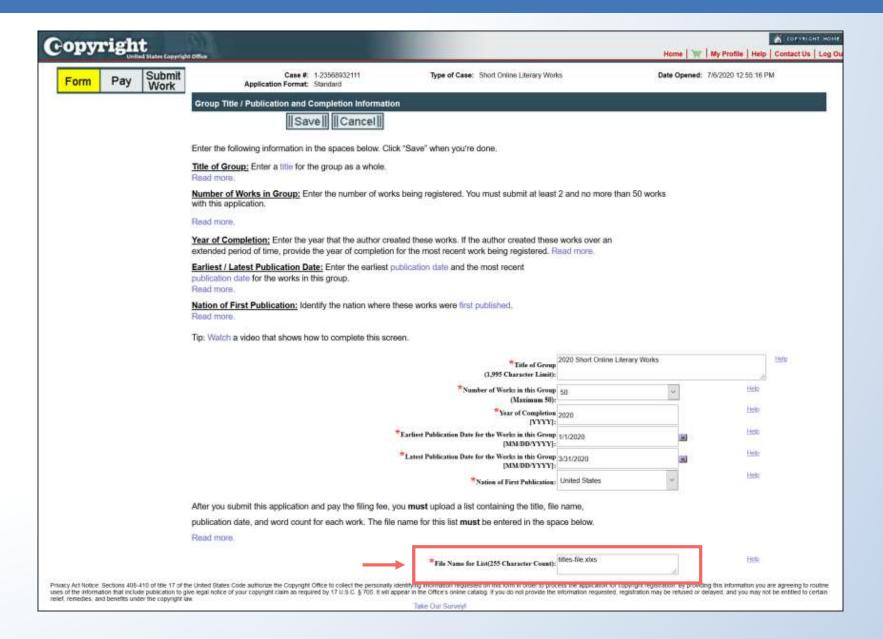


The file name for the list must contain the title of the group of works as a whole and the case number assigned to the application by the electronic registration system.

The group title in the file name must match the group title entered on the application.

The file name for the title list must be entered on the application itself in the field marked "File Name for List." You will find this field at the bottom of the screen marked "Group Title / Publication and Completion Information."

THE FILE NAME FOR THE TITLE LIST MUST BE ENTERED ON THE APPLICATION





The GRTX Application



Visit <u>copyright.gov</u> and click on "Register a Copyright."

This will take you to the Registration Portal page.

Register Record Register a Copyright Record a Document RESOURCES EDUCATION

About Us

News



Search Copyright Records Search the Copyright Public Records Catalog online, 1978 to present.

DMCA Designated Agent Directory Service Provider Designation of Agent

Virtual Card Catalog Proof of Concept

Copyright.gov

Schedule of Fees Fees for Registration, Recordation, and Other services

Archive of Briefs and Legal Opinions Legal guidance on guestions of copyright law

Statutory Licensing Resources for Music and Audiovisual Statutory Licenses

Mandatory Deposit Frequently Asked Questions about Mandatory Deposit

Administrative Reports Annual Reports + Strategic Plan + IT & Tech Reports



Law and Guidance

Engage Your Creativity Did you know that everyone has and uses copyright? Explore our resources and find out how.

The U.S. Copyright Office buildings are closed to the public until further notice. Assistance by phone and email, as well as online services, are still available. Read More

Policy Issues Contact Us

Fair Use Index A searchable database of court opinions to make the principles and applications of fair use more

accessible and understandable **Frequently Asked Questions**

Answers to common questions about copyright

History and Education Learn about copyright history and search historical documents and publications

Copyright Events Events of the Copyright Office

Learning Engine Video Series Video series that introduces the Copyright Office and copyright concepts



Q.

Research Research and Certification

Copyright Quick Links

Coronavirus Updates Operations Updates During the COVID-19 Pandemic

Copyright Law of the U.S. Title 17 of the U.S. Code

Code of Federal Regulations Title 37, Chapter II

Compendium of U.S. Copyright **Office Practices** Third Edition

Copyright Modernization Modernization efforts across the entire Office

Orrin G. Hatch-Bob Goodlatte **Music Modernization Act**

Background and Implementation Steps

Group Registration of Short **Online Literary Works (GRTX)** Resources and guides for GRTX

Latest News



Here, click the blue box to log in to the Electronic Copyright Office Registration System.

This will take you to the eCO login screen.

Copyright.gov About Us News Law and Guidance Policy Issues Contact Us Search

Home Registration Portal

Registration Portal

Important Note: You may register up to 10 unpublished works on the same application, but YOU MUST SELECT the new application for a "Group of Unpublished Works."

Click here if you need help finding the application for a "Group of Unpublished Works," and click here to watch a video that provides step-by-step instructions for completing this application.

The "Standard Application" MAY NOT BE USED to register a "collection" of unpublished works. If you submit 2 or more unpublished works on the "Standard Application" the Copyright Office may refuse to register your claim. Or, if appropriate, the Office may register only 1 of your works and remove the remaining works from the claim; to register those works you will need to resubmit them using an appropriate application form.

Coming Soon: Group Registration of Short Online Literary Works (GRTX) The Copyright Office will implement a new group registration option for short online literary works, such as blog entries, social media posts, and short online articles. Read more.

Welcome to the Registration Portal. This is your starting point for all things related to the registration of copyrights. Choose a category below to find out more about the different works typically registered with the U.S. Copyright Office.

Log in to the Electronic Copyright Office (eCO) Registration System

Registration Processing Times and FAQs







ACCESSING THE GRTX APPLICATION

43

On the Home screen, click the link to "Register Certain Groups of Published Works."

Opyright Office	Home 🐙 My Profile Help Contact U
Check Registration Case Status	Electronic Copyright Office (eCO)
Ipen Cases Vorking Cases II Cases	Welcome, Tom!
ly Company's Cases tatus Definitions earch My Cases	- Please disable your browser's pop-up blocker
ly Applications ly Company's Applications	- What's new in eCO?
Copyright Registration	- For copyright registration information, instructions, helpful tips and FAQs, click here
Register a Work	- If you received a Notice for Mandatory Deposit for an electronic work and need more information or help, click here
This Application may NOT be used to submit Inpublished Collections." You must select	Open Cases
Register a Group of Unpublished Works" below to gister multiple unpublished works	Query No Record
Other Registration Options Note: Restrictions Apply egister Certain Groups of Published Works	Case # Status Opened Title Vol/ Num/Issue Month Year Type of Work Appl. Format Appl. Form Fee Paid Upload Status Closed
egister a Group of Photographs egister a Group of Unpublished Works egister One Work by One Author orrect or Amplify an Existing Registration	
Other Services Note: Substantial Fees Required eregistration of Certain Types of Work	*eCO information*
Aiscellaneous rganization/Deposit Account	IMPORTANT NOTE: You may register up to 10 unpublished works on the same application. To do so, YOU MUST SELECT the link for "Register a Group of Unpublished
Additional Copyright Services ccess Copyright Office Information Ask a Question?	Works." Click here if you need help finding this link. Click here to watch a video that provides step-by-step instructions for completing the application for a "Group of Unpublished Works."
Read Circulars Search Online Records	The "Standard Application" MAY NOT BE USED to register a "collection" of unpublished works. If you submit 2 or more unpublished works on the "Standard Application" the Copyright Office may refuse to register your claim. Or, if appropriate, the Office may

ACCESSING THE GRTX APPLICATION

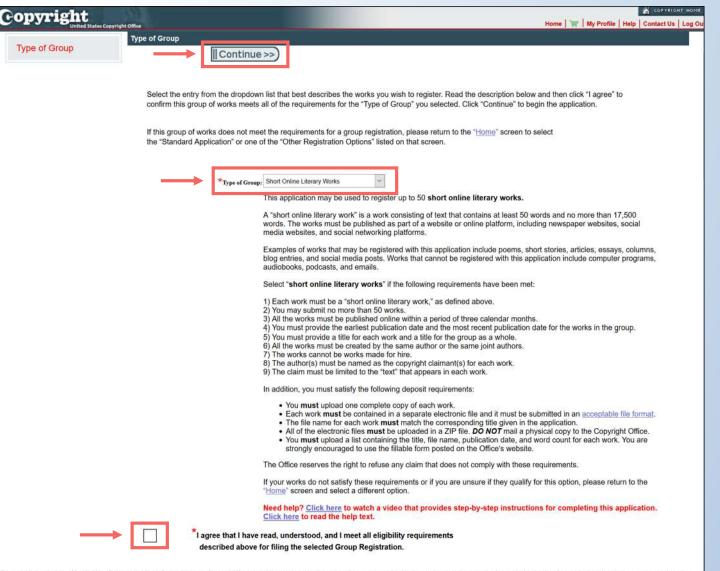
This screen will confirm you are registering short online literary works. Click "Start Registration."

COPVEIGHT HOME Copyright Home | W Profile | Help | Contact Us | Log Of d States Copyright Office Certain Group of Published Works - Registration Process Overview << Back || || Start Registration || These applications may only be used to register the types of work listed below. If the Copyright Office determines that your works cannot be registered with these applications, your claim may be refused, or there may be delays in the examination of your claim that could require the payment of an additional fee and a later effective date of registration for your claim. Group Registration Options These applications may only be used to register the following types of works: Up to 3 months of issues from the same serial publication Up to 1 month of issues from the same newspaper or newsletter (regardless of whether the issues are published daily, weekly, bi-weekly, etc.) A group of contributions published in periodicals Up to 50 short online literary works These applications may not be used to register any other type of work. If you want to register a work that is not listed above, please return to the "Home" screen to select the Standard Application or one of the "Other Registration Options" listed on that screen. These applications may not be used to correct an error in an existing registration, or to amplify the information given in an existing registration. For this type of request, please return to the "Home" screen and select the option for "Correct or Amplify an Existing Registration." To Complete the Application for Registration you must: 1) Provide all required information on the application form 2) Pay the required fee 3) Upload a copy of your works; DO NOT mail your works to the Copyright Office If your works are eligible for one of the group registration options listed above, click the "Start Registration" button.

From the "Type of Group" dropdown menu, choose "Short Online Literary Works."

Read the information provided to be sure your group of works meets all of the eligibility and deposit requirements.

If the group meets all of the requirements, check the confirmation box at the bottom of the screen, and then click "Continue" at the top of the screen.



Privacy Act Notice: Sections 408-410 of title 17 of the United States Code authorize the Copyright Office to collect the personally identifying information requested on this form in order to process the application for copyright registration. By providing this information you are agreeing to routine uses of the information that include publication to give Egal indice of your copyright claim as required by 17 U.S.C. § 705. It will appear in the Office's online catalog. If you do not provide the information requested, registration may be refused or delayed, and you may not be entitled to certain refer. Interdences, and benefits under the copyright law.



Your assigned case number will appear at the top of each screen.

Fo	orm Pay	Submit Work		Case #: 1- Application Format: St	23568932111	Type of Case: Short Online Literary \	Works	Date Opened: 7/6/2020 12:	55.16 PM	
	Links	Completed	Titles							
1	Type of Group	1	<< Ba	ack 🛛 🖉 Continue >:	•)	Save For Later				
>	Titles									
	Authors/Claimants		You must	provide a separate title fo	each work.					
	Limitation of Claim		1.1.1.1.1.1.1.1.1.1.1.1.1.1.1.1.1.1.1.			file name for all of the works you uplo	oad to Copyright Office			
	Rights & Permission		Read more	9,						
3	Correspondent		You must	also provide a title for the	group as a whole. The gro	oup title will be used to identify this re	egistration in the Copyright			
3	Mall Certificate		Office's on	line public record. Read n	iore,					
3	Special Handling		To enter th	is information, click "New.	" A new screen will appea	r. Enter the group title and the other	required information. Click "S	ave," and then you will be re	aturned to t	this scr
1	Certification		Click "New	" again to add individual t	tles for each of the works	in this group.				
	Review Submission		Tip: Watch	a video that shows how t	o complete this screen.					
			New 7	k		at helow. Click "Continue" to proceed	to the "Author/Claimant" scre	een.		
					cil" or "trash can" in the lis	at below. Click Continue to proceed				
			To edit or o		icil" or "trash can" in the lis	s below. Citck Continue to proceed			NoR	ecord
					Incil [®] or "trash can" in the lis		Earliest Pub Date	Latest Pub Date 合	No R	ecords Delet

THE GRTX APPLICATION



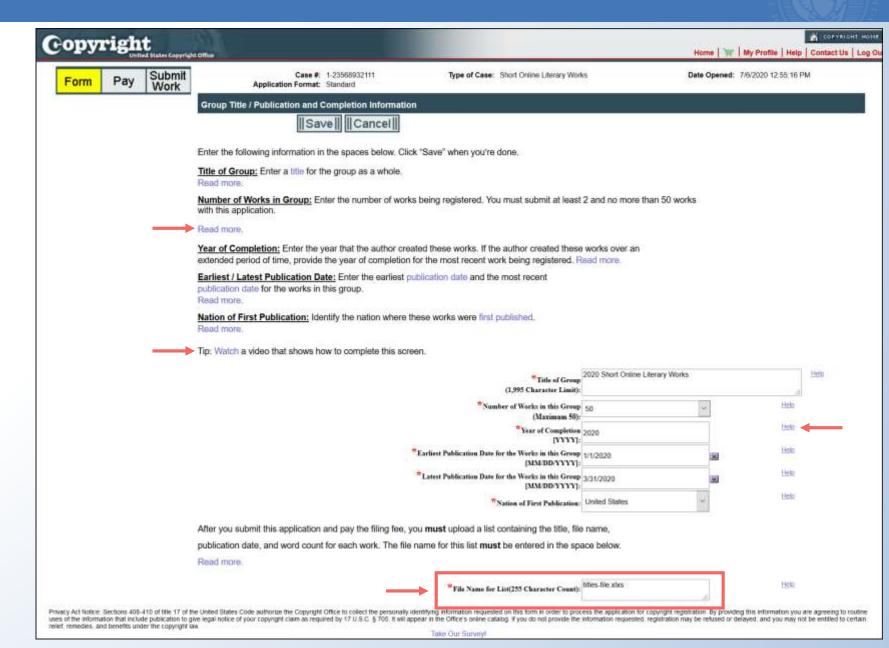
Be sure you have completed your title list and assigned a group title before proceeding. To add the group title, click "New."

opyrigh	d States Copyrigi	nt Office					Home 🦙 My Profile Hel		Us Log
Form Pay	Submit Work		Case #: 1-2 Application Format: Sta		Type of Case: Short Online Literal	ry Works	Date Opened: 7/6/2020 12:5	5.16 PM	
Links	Completed	Titles							
Type of Group	1	<< Bac	k 🛛 Continue >>		Save For Later				
Titles					-				
Authors/Claimants		You must p	rovide a separate title for	each work.					
Limitation of Claim			es you provide in this app	lication must match th	e file name for all of the works you u	pload to Copyright Office			
Rights & Permissions		Read more.							
Correspondent		You must a	so provide a title for the g	group as a whole. The	group title will be used to identify this	registration in the Copyright			
Mail Certificate		Office's onlin	ne public record. Read m	ore.					
Special Handling		To enter this	information, click "New."	A new screen will appe	ear. Enter the group title and the othe	er required information. Click "S	Save," and then you will be re	turned to t	his scree
Certification		Click "New"	again to add individual tit	les for each of the work	in this group.				
Review Submission		Tip: Watch a	video that shows how to	complete this screen.					
		New *							
				12 12 1 17 17 17 17 17 17 17 17 17 17 17 17 1		1			
			lete a title, click the "pen	cil" or "trash can" in the	list below. Click "Continue" to proce	ed to the "Author/Claimant" scr	een.		
		All Titles							
								No R	ecords
		Title 🚍	Number of Works	Year of Completion	Nation of First Pub	Earliest Pub Date 🚍	Latest Pub Date	Edit	Delete

THE GRTX APPLICATION

Enter the required information in each field on this screen. Click the text in blue to view the help text, or watch a video tutorial that shows you how to complete this screen.

In the last field on this screen, enter the file name for your title list. The file name must include the group title and the case number assigned to your application.





Now that you've added the group title, you need to add the individual titles of the works in the group. Click "New" to add the individual titles.

opyrig	1t sited States Copyrig	nt Office				Home 🐺 My Profile Help		VIGHT HOP
Form Pay	Submit Work	Case #: 1 Application Format: S	-23568932111 tandard	Type of Case: Short Online Literary W	orks	Date Opened: 7/6/2020 12:55	5.16 PM	
Links	Completed	Titles						
Type of Group	1	<< Back Continue >	>)	Save For Later				
Titles								
Authors/Galmants		You must provide a separate title for	or each work.					
Limitation of Claim		그는 것 같은 것 같아요. 이 것 같아요. 것 같아요. 것 같아요. 정말 것 같아요. 전 것 같아요. 집 집 집 집 집 집 집 집 집 집 집 집 집 집 집 집 집 집 집		a file name for all of the works you uplo	ad to Copyright Office			
Rights & Permission	15	Read more.						
Correspondent		You must also provide a title for the	group as a whole. The	roup title will be used to identify this re-	gistration in the Copyright			
Mail Certificate		Office's online public record. Read	more.					
Special Handling		To enter this information, click "New	." A new screen will appe	ear. Enter the group title and the other n	equired information. Click "S	ave," and then you will be ret	turned to th	nis scree
Certification		Click "New" again to add individual	titles for each of the work	s in this group.				
Review Submission		Tip: Watch a video that shows how	to complete this screen.					
		To edit or delete a title, click the "pe	ncil" or "trash can" in the	list below. Click "Continue" to proceed	o the "Author/Claimant" scre	en.		
		All Titles						
							NI- D	
							NOR	ecords

THE GRTX APPLICATION



You will enter the individual titles in the field marked "Individual Work Titles." Each title in the list must be separated by a comma. If you created your title list using the Office's fillable form, you can copy and paste the entire list at once.

6	opyr	ight	tes Copyright Office		Home 🛒 My Profile Help Contact Us Log
orm	Pay	Submit Work	Case #: 1-23568932111 Application Format: Standard	Type of Case: Short Online Literary Works	Date Opened: 7/6/2020 12:55:16 PM
			Title of the Works		
			Enter the title of each work being registered. Each title sho Title 2, Title 3").	uld be separated by a comma (such as "Title 1,	
			Important: All of the titles you provide in this application n for the work you upload to the Copyright Office. Read more		
				or Party" and "The Wedding Party" enter "The Bachelor Party, Th parate files named "the_bachelor_party.pdf" and "the_wedding_p	이 이 사람이 있는 것 같은 것 같은 것 같은 데이지 않는 것 같은 것 같은 것 같은 것 같은 것은 것 같은 것 같은 것 같은
			Tip: Watch a video that shows how to complete this screen	ι.	
			Click "Save" when you're done. If you need to enter more	itles, click "New" when you return to the "Title" screen.	
				s being registered 95 Character Limit):	Help
				tifying information requested on this form in order to process the application for copyrig ar in the Office's online catalog. If you do not provide the information requested, registra	

THE OFFICE'S FILLABLE FORM



In the fillable form, click on the first title in the **sixth** column and drag the cursor to the last title in the column. To copy the titles, right click and choose "Copy," or press "Ctrl" + "c." Then, return to the online application.



Group Registration of Short Online Literary Works Fillable Form



You must enter your case number in the space below labelled "Insert Case Number Here," If you need help finding your case number, click the tab at the bottom of the form labelled "Where to Find My Case Number."

> This is the Complete List of Works for: 1-1111111111 [Required]

	spaces below. Each filename sh contained in the file. For exam	h work and the filename for each file in the hould exactly match the title of the work ple, if you are registering a work titled "The the work in a PDF file, the filename for that _Party.pdf."	All the works must be first published as part of a website or online platform within three calendar months. For each publication date, please enter the month, day, and year in this format: 03/01/2020. DO NOT enter an abbreviation for the month, such as Jan, Feb, Mar, Apr, etc. If you enter the full name for the month, be sure to include a comma between the day and year, as in "March 1, 2020."	Enter the number of words in each work. Each work must contain between 50 and 17,500 words.	You must provide the title of each work in the application itself. To do so, copy the contents of this column (including the commas) and paste that information into the field marked "Titles of the Works" on the "Titles" screen (For more info, click the tab below labelled "Where to Insert Titles")	If there are errors in the information entered in the form, this column will identify the spaces that need to be fixed. Important Note: This form will not generate an error message if one or more titles do not match their respective filenames. You are responsible for ensuring that the titles and filenames match.
Work Number	REQUIRED: Title of Work	REQUIRED: File Name of Work	REQUIRED: Month/Day/Year of Publication	REQUIRED: Number of Words	List of All Work Titles	Error Messages
1	The Birthday Party	the birthday party.pdf	10/04/2019	844	The Birthday Party,	
2	From the Mountain to the Sea	fromthemountaintothesea.pdf	10/17/2019		From the Mountain to the Sea.	
3	Recipe for Came Adada	Recipe for Carne Asada	11/30/2010	161	Recipe for Carne Adada,	
4	Title 4	title 4.pdf	12/01/2010	325	Title 4.	
5	Title 5	title 5.pdf	12/02/2019	58	Title 5.	
6	Title 6	title 6.pdf	12/03/2019	16770	Title 6.	
7	Title 7	title 7.pdf	12/04/2019		Title 7,	
8	Title 8	title 8.pdf	12/05/2019		Title 8.	
9	Title 9	title 9.pdf	12/06/2019	4559	Title g.	
10	Title 10	title 10.pdf	12/07/2019	10465	Title 10.	
11	Title 11	title 11.pdf	12/08/2019	99	Title 11.	
12	Title 12	title 12.pdf	12/10/2019	157	Title 12,	
13	Title 13	title 13.pdf	12/11/2019		Title 13.	
14	Title 14	title 14.pdf	12/12/2019		Title 14.	
15	Title 15	title 15.pdf	12/13/2019	17494	Title 15.	
16	Title 16	title 16.pdf	12/14/2019		Title 16.	
17	Title 17	title 17.pdf	12/15/2019		Title 17.	
18	Title 18	title 18.pdf	12/16/2019		Title 18,	
19	Title 19	title 19.pdf	12/17/2019		Title 19.	
20	Title 20	title 20.pdf	12/18/2019	2660	Title 20,	

THE GRTX APPLICATION



Place the cursor in the box. To paste the title list you copied from the form, right click and choose "Paste," or press "Ctrl" + "v." Once you have pasted the titles, click "Save."

6	opyr	ight	ites Copyright Office			Home 🛒 My Profile Help Contact Us Log Ou
orm	Pay	Submit Work	Case #: 1-23568932111 Application Format: Standard	1 Туре с	of Case: Short Online Literary Works	Date Opened: 7/6/2020 12 55 16 PM
			Title of the Works	el		
			Enter the title of each work being registered. Ea Title 2, Title 3").	ch title should be separated	by a comma (such as "Title 1,	
			Important: All of the titles you provide in this ap for the work you upload to the Copyright Office.		name	
				12 M - 12 M - 20 M -	Wedding Party" enter "The Bachelor Party, The Wedd "the_bachelor_party.pdf" and "the_wedding_party.pd	ding Party" in the space below (separated by a comma). f."
			Tip: Watch a video that shows how to complete	this screen.		
			Click "Save" when you're done. If you need to en	nter more titles, click "New"	when you return to the "Title" screen.	
			→ ·	(1,995 Character Limit)	1st Title, 2nd Title, 3rd Title, 4th Title, 5th Title, 6th Title, 7th Title, 8th Title, 9th Title, 10th Title, 11th Title, 12th Title, 12th Title, 13th Title, 14th Title, 15th Title, 16th Title, 17th Title, 18th Title, 19th Title, 20th Title, 21st Title, 22nd Title, 23rd Title, 24th Title, 25th Title, 26th Title, 27th Title, 28th Title, 29th Title, 30th Title, 31st Title, 32nd Title, 33rd Title, 34th Title, 35th Title, 36th Title, 37th Title, 38th Title, 39th Title, 40th Title, 41st Title, 42nd Title, 43rd Title, 44th Title, 45th Title, 46th Title, 47th Title, 48th Title, 49th Title, 50th Title	Help
Act Notice	Sections 408-	410 of litte 17 of r	he United States Code authorize the Copyright Office to collect the p	versonally identifying information reque	ated on this form in order to process the application for copyright registra	tion. By providing this information you are agreeing to routine

the information that include publication to give legal notice of your copyright claim as required by 17 U.S.C. § 705. It will appear in the Office's online catalog. If you do not provide the information requested, registration may be refused or delayed, and you may not be entitled to certain second by the copyright law.



Once you have added the group title and the individual titles to the application, you will see both entries on the Titles screen. Click "Continue" at the top of the screen to move to the next section of the application.

90	opyrig	tt Ind States Copyrig	nt Office					Home 🦙 M	ly Profile He		conversion tact Us	AN ALCOHOLD
F	Form Pay	Submit Work		ype of Case; Short (Online Literary Works			Date Opened	7/6/2020 12:	55.16 PM	1	
07	Links	Completed	Titles									
	Type of Group	V	(<< Back Continue >>)	ave For Late	11							
5	Titles	•	C Back II II Continue >>>	ave FOI Later								
1	Authors/Claimants	-	an an an a sanar as a									
	Limitation of Claim		You must provide a separate title for each work. All of the titles you provide in this application must match the file nar	ne for all of the w	arke you unload to (Conviriant Office						
	Rights & Permission	÷ .	Read more.		ana you upidad to t	sopyright onlog						
	Correspondent		You must also provide a title for the group as a whole. The group titl	e will be used to it	entify this registrati	on in the Convrigt	nt.					
	Mail Certificate		Office's online public record. Read more.		sonary and regional	on an and copyrige						
	HARD SHE VERDONED IN											
	Special Handling		To enter this information, click "New," A new screen will appear. Enter	r the group title a	nd the other require	d information. Clic	k "Sa	ve," and then	you will be re	turned	to this	screen.
	Certification	_	To enter this information, click "New." A new screen will appear. Enter Click "New" again to add individual titles for each of the works in this		nd the other require	d information. Clic	k "Sa	ve," and then	you will be re	aturned	to this	screen.
	Contraction of the second s		Click "New" again to add individual titles for each of the works in this		nd the other require	d information. Clic	k "Sa	ve," and then	you will be n	aturned	to this	screen.
	Certification		이 것을 가지 않는 것은 것이 같은 것을 수 있는 것을 것 같은 것을 하는 것을 하는 것이 없는 것을 것 같아. 것은 것이 없는 것을 하는 것은 것을 수 있는 것을 하는 것을 수 있다. 것을 하는 것을 하는 것을 하는 것을 하는 것을 수 있는 것을 하는 것을 수 있다. 것을 하는 것을 하는 것을 하는 것을 하는 것을 하는 것을 수 있다. 것을 것 같아. 것을 하는 것을 수 있는 것을 수 있다. 것을 수 있는 것을 수 있다. 것을 수 있는 것을 수 있다. 것을 수 있는 것을 수 있다. 것을 수 있는 것을 수 있다. 것을 것 같아. 것 않아. 것 않아. 것 같아. 것 않아. 것 않아. 것 같아. 것 않아. 것 않 않아. 것 않아. 것 않아. 것 않 않아. 것 않아. 것 않아. 것 않아. 것 않아. 않아. 않아. 것		nd the other require	d information. Clic	k "Sa	ve," and then	you will be re	eturned	to this	screen.
	Certification		Click "New" again to add individual titles for each of the works in this Tip: Watch a video that shows how to complete this screen.	group.					you will be n	aturned	to this	screen.
	Certification		Click "New" again to add individual titles for each of the works in this Tip: Watch a video that shows how to complete this screen.	group.					you will be n	eturned	to this	screen.
	Certification		Click "New" again to add individual titles for each of the works in this Tip: Watch a video that shows how to complete this screen.	group.					you will be n			
	Certification		Click "New" again to add individual titles for each of the works in this Tip: Watch a video that shows how to complete this screen.	group.					you will be n		(1-2)	
	Certification		Click "New" again to add individual titles for each of the works in this Tip: Watch a video that shows how to complete this screen.	group. w. Click *Continue Number of	" to proceed to the Year of	'Author/Claimant"	scree	m. Earliest Pub	A Latest f	Pub	1-2	of 2



Visit <u>copyright.gov</u> and click on "Group Registration of Short Online Literary Works (GRTX)" under "Copyright Quick Links."





RESOURCES



Search Copyright Records Search the Copyright Public Records Catalog online. 1978 to present.

DMCA Designated Agent Directory Service Provider Designation of Agent

Virtual Card Catalog Proof of Concept

Schedule of Fees Fees for Registration, Recordation, and Other services

Archive of Briefs and Legal Opinions Legal guidance on questions of copyright law

Statutory Licensing Resources for Music and Audiovisual Statutory Licenses

Mandatory Deposit Frequently Asked Questions about Mandatory Deposit

Administrative Reports Annual Reports • Strategic Plan • IT & Tech Reports

EDUCATION



Engage Your Creativity Did you know that everyone has and uses copyright? Explore our resources and find out how.

Fair Use Index

A searchable database of court opinions to make the principles and applications of fair use more accessible and understandable

Frequently Asked Questions Answers to common questions about copyright

History and Education Learn about copyright history and search historical documents and publications

Copyright Events Events of the Copyright Office

Learning Engine Video Series Video series that introduces the Copyright Office and copyright concepts

Copyright Quick Links

Coronavirus Updates Operations Updates During the COVID-19 Pandemic

Copyright Law of the U.S. Title 17 of the U.S. Code

Code of Federal Regulations Title 37, Chapter II

Compendium of U.S. Copyright Office Practices Third Edition

Copyright Modernization Modernization efforts across the entire Office

Orrin G. Hatch-Bob Goodlatte Music Modernization Act

Background and Implementation Steps



Latest News

You can also reach the GRTX webpage by clicking "Register a Copyright" to go to the Registration Portal page.

 The U.S. Copyright Office buildings are closed to the public until further notice. Assistance by phone and email, as well as online services, are still available. Read More

 Copyright.gov
 About Us
 News
 Law and Guidance
 Policy Issues
 Contact Us
 Search
 Contact Us

 Image: Copyright Office buildings are closed to the public until further notice. Assistance by phone and email, as well as online services, are still available. Read More

 Image: Copyright.gov
 About Us
 News
 Law and Guidance
 Policy Issues
 Contact Us
 Search
 Contact Us

 Image: Copyright Office buildings are closed to the public until further notice. Assistance by phone and email, as well as online services, are still available. Read More
 Delta Us
 Search
 Search
 Contact Us

 Image: Copyright Office buildings are closed to the public until further notice. Assistance by phone and email, as well as online services, are still available. Read More
 Delta Us
 Search
 Search
 Contact Us

 Image: Copyright
 Image: Copyright

RESOURCES



Search Copyright Records Search the Copyright Public Records Catalog online. 1978 to present.

DMCA Designated Agent Directory

Service Provider Designation of Agent

Virtual Card Catalog Proof of Concept

Schedule of Fees Fees for Registration, Recordation, and Other services

Archive of Briefs and Legal Opinions Legal guidance on questions of copyright law

Statutory Licensing Resources for Music and Audiovisual Statutory Licenses

Mandatory Deposit Frequently Asked Questions about Mandatory Deposit

Administrative Reports Annual Reports • Strategic Plan • IT & Tech Reports EDUCATION



Engage Your Creativity Did you know that everyone has and uses copyright? Explore our resources and find out how.

Fair Use Index

A searchable database of court opinions to make the principles and applications of fair use more accessible and understandable

Frequently Asked Questions Answers to common questions about copyright

History and Education Learn about copyright history and search historical documents and publications

Copyright Events Events of the Copyright Office

Learning Engine Video Series Video series that introduces the Copyright Office and copyright concepts

Copyright Quick Links

Coronavirus Updates Operations Updates During the COVID-19 Pandemic

Copyright Law of the U.S. Title 17 of the U.S. Code

Code of Federal Regulations Title 37, Chapter II

Compendium of U.S. Copyright Office Practices Third Edition

Copyright Modernization Modernization efforts across the entire Office

Orrin G. Hatch-Bob Goodlatte Music Modernization Act

Background and Implementation Steps

Group Registration of Short Online Literary Works (GRTX) Resources and guides for GRTX

Latest News

On the Registration Portal Page, click "Coming Soon: Group Registration of Short Online Literary Works" to be taken to the GRTX webpage.

Registration Portal

Copyright.gov About Us

Home Registration Portal

Important Note: You may register up to 10 unpublished works on the same application, but YOU MUST SELECT the new application for a "Group of Unpublished Works."

Policy Issues

Contact Us

Click here if you need help finding the application for a "Group of Unpublished Works," and click here to watch a video that provides step-by-step instructions for completing this application.

The "Standard Application" MAY NOT BE USED to register a "collection" of unpublished works. If you submit 2 or more unpublished works on the "Standard Application" the Copyright Office may refuse to register your claim. Or, if appropriate, the Office may register only 1 of your works and remove the remaining works from the claim; to register those works you will need to resubmit them using an appropriate application form.

Coming Soon: Group Registration of Short Online Literary Works (GRTX)

News

Law and Guidance

The Copyright Office will implement a new group registration option for short online literary works, such as blog entries, social media posts, and short online articles. Read more.

Welcome to the Registration Portal. This is your starting point for all things related to the registration of copyrights. Choose a category below to find out more about the different works typically registered with the U.S. Copyright Office.

Log in to the Electronic Copyright Office (eCO) Registration System

Registration Processing Times and FAQs



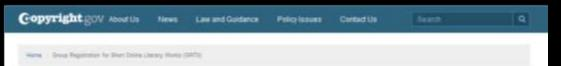








On the GRTX webpage, the Office will post additional resources in the coming weeks.



Group Registration for Short Online Literary Works (GRTX)



esources and Backgroun
Rulemaking
Webinar Announcement

The Copyright Office will implement a new group registration option for short online literary works such as blog entries, social media posts, and short online articles. This option is called Group Registration for Short Online Literary Works (GRTX).

Applicants will be required to use a new registration application form specifically designed for this option. The new form is expected to be released in August.

Resources and guides for the GRTX procedure will be added to this page as they go online.





Questions?

To submit a question, use the Q&A dialog box in the lower right corner.

Please note: we may not be able to answer all questions received in the allotted time. Thank you.

Contact Us

For any follow-up questions, please contact us at **copyinfo@copyright.gov** or at (202) 707-3000.